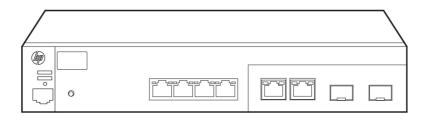
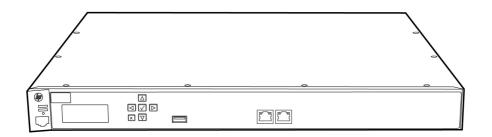
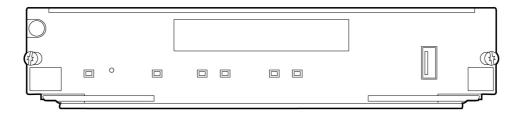
Overview



HP MSM720 Access Controller (WW)



HP MSM760 Premium Mobility Controller/HP MSM760 Access Controller



HP MSM765 zl Premium Mobility Controller



Overview

Key features

- Ease of use, scalability, and redundancy
- Enhanced architecture for flexible network design
- IEEE 802.11a/b/g/n AP and access device support
- Comprehensive WLAN security
- Appliance and blade form factors

Product overview

Working in unison with HP MSM controllers, the HP MSM-802.11n Access Point Series delivers high-performance networking solution. The enhanced controller architecture scales to IEEE 802.11n without requiring a controller replacement. The MSM controllers provide advanced radio resource management (RRM), including client load balancing and interference mitigation. The MSM wireless controllers support a fast-roaming capability.

The MSM430 and MSM46x access points provide RF Spectrum Analysis with detection and classification of non-IEEE 802.11 interference. These access points have the ability to automatically avoid interference.

Wireless security is comprehensive with integrated Wireless IDS (MSM410, MSM430, and MSM46x access points) and support for internal and external authentication, authorization, and accounting (AAA) servers; a built-in stateful firewall; per-user VLAN mapping; and authentication.

Features and benefits

Management

• Wi-Fi Clear Connect

provides a system-wide approach to deliver WLAN reliability by proactively determining and adjusting to changing RF conditions; optimizes WLAN performance by detecting interference from Wi-Fi and non-Wi-Fi sources using Spectrum Analysis capabilities built into the MSM430 and MSM46x access points, identifying rogue activity (MSM410, MSM430, and MSM46x), and making decisions at a system-wide level

- Advanced radio resource management
 - **Automatic radio power adjustments** include real-time power adjustments based on changing environmental conditions and signal coverage adjustment
 - Automatic radio channel provides intelligent channel switching and real-time interference detection
 - Intelligent client load balancing

determines the number of clients across neighboring APs and adjusts client allocation to balance the load

○ Airtime fairness

helps ensure equal RF transmission time for wireless clients

- Spectrum Analysis (requires MSM430 or MSM46x models)
 - Power/frequency spectrum analysis

measures noise from IEEE 802.11 remote sources

- Signal detection/classification
 identifies source of RF interference, for example, Bluetooth, cordless phones, and microwave ovens
 Evaluation of channel quality
- Evaluation of channel quality

helps detect severe channel degradation and improves the reporting of poor RF performance

• Automated work flows:

• Initial controller settings

define basic operational settings for the controller, for example, network connections, security settings, and system time



Overview

$\circ~$ Wireless network for employees

enables setup of a new wireless network for employees, for example, network and security settings, and basic voice and video settings

 $\,\circ\,\,$ Wireless network for guests

provides wireless access for guest users, for example, network and security settings specific to guest access

Remote configuration and management
 Are available through a secure Web browser

are available through a secure Web browser, command-line interface (console port or SSH), SOAP, or SNMP

Management interface control

allows interfaces to be enabled or disabled depending on security preferences

Management VLAN

segments traffic to and from management interfaces, including CLI, Web browser interface, and SNMP

• RADIUS accounting support

separates RADIUS accounting server support per SSID; provides detailed session, usage, and billing information for each client activity

• Logging

provides local and remote logging of events via SNMP (v2c and v3) and syslog; provides log throttling and log filtering to reduce the number of log events generated

Controller networking

includes IEEE 802.1d-compliant bridging and Bridge MIB (RFC 4188), which is supported only on a primary bridge interface; stateful firewall; PPPoE Client (RFC 2516); ICMP (RFC 792); IEEE 802.1q VLAN tagging; NAT (RFC 1631); CIDR (RFC 1519); L2TP and PPTP servers for wireless clients; VPN client, which establishes PPTP or IPSec tunnels to other devices; and IGMP snooping (IGMP proxy v1 and v2), which is supported on the wireless interfaces of APs

• DHCP support

includes RFC 2131 and RFC 3046 (DHCP Relay Option-82) for server and built-in DHCP client for client

• Band steering

the MSM422, MSM430, MSM466, and MSM466-R APs can automatically redirect 5 GHz-capable clients to the less-congested 5 GHz spectrum

• Controller management

provides secure Web browser (SSL and VPN), command-line interface, SOAP, SNMP v2c and v3, MIB-II with traps, RADIUS Authentication Client MIB (RFC 2618), and RIPv2 MIB Extension (RFC 1724); implements scheduled configuration and firmware upgrades from a central server; offers per-user activity records by time used or data transferred; supports remote syslog

• HP Intelligent Management Center and Wireless Services Manager Software

provide centralized management for discovery, logging, status, and configuration management

• Unified network visibility

provides visibility between a wired and wireless network using IEEE 802.1AB Link Layer Discovery Protocol (LLDP) and sFlow

• Diagnostics

client event log records association, authentication, and DHCP events; includes a packet capture tool for Ethernet and IEEE 802.11 interfaces (PCAP format), a wireless client data rate matrix, and a client status page; complete session logging provides detailed information for problem identification and resolution

Firewall

• Stateful firewall:

enforces firewall policies to control traffic and filter access to network services; maintains session information for every connection passing through it, enabling the firewall to control packets based on existing sessions

• NAT/PAT

choice of dynamic partial address translation (PAT) or static network address translation (NAT) preserves a network's IP address pool or conceals the private address of network resources, such as Web servers, which are made accessible to users of a guest or public wireless LAN

• Authenticated network access



Overview

authenticates users with an internal or external RADIUS server or Microsoft® Active Directory before allowing full network connectivity connectivity

Quality of Service (QoS)

• Rate limiting

supports per-wireless client ingress-enforced maximums and per-wireless client, per-queue guaranteed minimums

• Centralized traffic

Layer 2 and Layer 3 QoS settings are maintained when using Mobility Traffic Manager or guest access

Mobility

• Solutions enhanced for businesses

MSM7xx controllers deliver services for a range of vertical markets, including healthcare, hospitality, education, manufacturing, transportation, and service providers

- **Powerful security capabilities** robust, identity- and role-based user account profiles use internal or external AAA services
- Solutions that cover the most important WLAN applications
 HP MSM solutions deliver rich application support including guest access, locations

HP MSM solutions deliver rich application support, including guest access, location-based services, Voice over Wi-Fi (VoWi-Fi), hotspot, surveillance, and secure point of sale

- Capacity that scales from small office to large campus efficiently deploy wireless LANs (WLANs) with the MSM720 controller, which supports 10 to 40 APs; and the MSM760 and MSM765 zl controllers, which control 40 to 200 APs
- Premium Mobility scalability features
 - Virtual controller

supports a team of up to 800 APs and five controllers (MSM76x—must be the same type within a team) or 40 APs across two controllers (MSM720) managed via a single IP address

○ N+1 redundancy

teaming provides N+1 redundancy

○ Seamless failover

APs can fail-over without rebooting, which preserves network mobility services for wireless clients when the client traffic is bridged locally at the AP

• 64 VSC profiles

up to 64 profiles can be defined

• Mobility Traffic Manager

flexible and multiple network distribution schemes address a range of business needs; policies for user network and security profiles are consistently applied and enforced; wireless traffic can be directed anywhere in the network as required; enterprise businesses can easily migrate to the MSM mobility solution, preserving prior network designs

• Controller client access control

provides SSL-protected universal access method, MAC address authentication, and IEEE 802.1x authentication; Web proxy server; support for centralized portal; AAA Security; WPA and WPA2 encryption; client-fixed IP address spoofing; per-site and per-user access lists; white list and black list support; bandwidth limiting per user, per VLAN, or per VSC; and concurrent users (250 for the MSM720, and 2,000 for the MSM760 and MSM765 zl controllers)

• Simplified management with central control

MSM7xx controllers reduce the time and complexity of managing a wireless network; the solution controls up to hundreds of APs (depending on the controller) from a single management interface and helps ensure that a consistent set of services is delivered throughout the wireless network; the controllers push authentication, encryption, QoS enforcement, and access policies to the access points, delivering intelligence to the edge of mobile networks

• Services

provides standard Layer 2 roaming and VoWLAN support on all controllers, advanced fast roaming on mobility controllers, plugand-play AP management, and public and guest Internet access



HP MSM Controller Series

QuickSpecs

Overview

• Advanced fast roaming (requires mobility controller or upgrade)

provides WPA2 Opportunistic Key Caching through controller support and inter-/intra-subnet roaming and seamless roaming (less than 50 ms roaming delay) support for Voice-over-Wi-Fi deployments

Security

- Integrated IDS support (Premium Mobility version required)
 - Automated AP and client classification reduces manual effort (administrator can override AP classification)
 Comprehensive detection capabilities
 - detects a wide range of attacks
 - Flexible event reporting enables configuration of which events will result in notifications
 - **Location tracking capabilities** helps identify the location of a rogue device
 - Flexible deployment models
 - supports time slicing or dedicating a radio to detect full time
- Secure shell
 - encrypts all transmitted data for secure remote CLI access over IP networks
- Secure Sockets Layer (SSL) encrypts all HTTP traffic, allowing secure access to the browser-based management GUI in the switch
- IEEE 802.1X, Active Directory, and RADIUS network logins control wireless network access for authentication and accountability using IEEE 802.1x, Microsoft Active Directory, and RADIUS
- RADIUS-based MAC authentication authenticates a wireless client with a RADIUS server based on the MAC address of the client; this is useful for clients with minimal or no user interface
- Web-based authentication
 - provides a Web browser-based environment to authenticate clients that may not support the IEEE 802.1X supplicant
- IEEE 802.1x supplicant on MSM APs helps prevent deployment of rogue networking equipment
- Secure management access securely encrypts all access methods (CLI, GUI, or MIB) through SSH v2c, SSL, and/or SNMPv3

Policy management

- Standards-based authentication support for Microsoft Active Directory and IEEE 802.1X seamlessly integrates into existing authentication services or uses the built-in database
- Integration with HP IMC Network Management software helps ensure consistent policy enforcement across wired and wireless networks

Connectivity

- 10 GbE connections to the switch fabric (MSM765 zl Premium Mobility controller only) two 10-GbE wire-speed internal connections help ensure that the network connections from the application to the switch backplane will not limit application performance
- IPv6 wireless client traffic forwarding is supported for Layer 2 and Layer 3 mobility (MTM) and for client traffic directly bridged at the AP
- IEEE 802.3ad Link Aggregation Control Protocol (LACP) and HP port trunking (MSM720 controller only) support up to six ports bonded via LACP; support manually configured trunks between an HP switch and the controller



Overview

Performance

• High-performance processor system:

○ MSM720 controllers

Freescale Dual Core 800MHZ P1020 Processor with a 256 KB cache and 1G byte of DDR3 memory in an appliance designed for 10 to 40 APs

• MSM760 controllers

Intel[®] Core[™] 2 Duo Processor E6400 with 2.13 GHz and 2 MB cache in an appliance designed for larger environments

O MSM765 zl controller

Intel Core 2 Duo Processor T7500 with 2.2 GHz and 4 MB cache in a single-switch slot designed for larger chassis-based environments

• Memory subsystems

4/2/1 GB of memory (MSM765 (DDR2)zl/MSM760 (DDR2)/MSM720 (DDR3) provides enhanced application performance

Disk drive (MSM76x)

250 GB SATA II 7200 rpm hard disk drive allows rapid data reads/writes, providing improved application performance

Additional information

• TAA versions for the MSM720 controller

for U.S. government manufactured sales requirements, order the TAA MSM720 controller models; for all other AMS and WW orders, use WW models

• New licensing model for guest user access (v5.7 and later)

the full number of supported guest access user sessions is enabled with the base-level controller models and no longer is tied to the AP upgrade license (e.g., the base MSM720 [access and Premium Mobility] controllers will now support 250 concurrent guest access user sessions; the MSM76x base controllers will now support 2,000 guest access user sessions without requiring additional AP license

upgrades)

• 10-AP license upgrade option

can be used on the MSM720 and MSM76x products on all supported firmware releases

New licensing model for the MSM317 access device (v5.7 and later)

no additional AP license is required for the MSM317; non-MSM317 devices are subject to AP licensing; maximum wireless device limits per controller and team are unchanged, and all devices count toward these maximums (e.g., an MSM760 could manage 200 MSM317 devices with no additional AP license; or 40 APs and 160 MSM317 devices with no additional AP license; or 80 APs and 120 MSM317 devices with an additional 40-AP license.

• RFC support

refer to the "Mobility Products Specification Sheet" for a list of RFCs and other industry standards supported by the MSM solution at http://h17007.www1.hp.com/docs/mobility/4AA3-3883ENW.pdf

Warranty and support

• Lifetime hardware warranty

for the MSM720 and MSM765 zl controllers, for as long as you own the product, with next-business-day advance replacement (available in most countries); the hard disk drive in the MSM765 zl controller has a 5-year limited warranty†

• Hardware warranty

1-year warranty for the MSM760 controller

• Software releases and warranty

the MSM720 controller includes all offered software releases for as long as you own the product; the MSM765 zl and MSM760 controllers include 1 year of bug fixes; for details on the software releases available with your product purchase, refer to www.hp.com/networking/warrantysummary; to find software for your product, refer to www.hp.com/networking/support

• Electronic and telephone support



Overview

limited electronic and telephone support is available from HP; to reach our support centers, refer to www.hp.com/networking/contact-support; the MSM720 controller includes technical support for as long as you own the product; the MSM765 zl and MSM760 controllers include technical support for 1 year; for details on the duration of support provided with your product purchase, refer to www.hp.com/networking/warrantysummary

the warranty includes repair or replacement of hardware for as long as you own the product, with next business day advance replacement (available in most countries). The disk drive included with HP AllianceOne Advanced Services and Service

Advanced Services and Services zl Modules, HP Threat Management Services zl Module, HP AllianceOne Extended zl Module with Riverbed Steelhead, HP MSM765zl Mobility Controller and HP Survivable Branch

Communication zl Module powered by Microsoft[®] Lync has a five-year hardware warranty. For details, refer to the Software license and hardware warranty statements at **www.hp.com/networking/warranty**.



Configuration

Build To Order:

BTO is a standalone unit with no integration. BTO products ship standalone are not part of a CTO or Rack-Shippable solution.

HP MSM720 Access Cor		J9693A
	sing 10/100/1000 port rsonality 10/100/1000 ports/ SFP Ports	See Configuration Note:1, 2
HP MSM720 Premium M	Aobility Controller (WW)	J9694A
• 4 RJ-45 autosen	sing 10/100/1000 port	See
• 2 RJ-45 dual-per	rsonality 10/100/1000 ports/ SFP Ports	Configuration Note:1, 2
HP MSM720 TAA Access	s Controller	J9695A
• 4 RJ-45 autosen	sing 10/100/1000 port	See
 2 RJ-45 dual-per 	rsonality 10/100/1000 ports/ SFP Ports	Configuration Note:1, 2
HP MSM720 TAA Premi	um Mobility Controller	J9696A
	sing 10/100/1000 port	See
• 2 RJ-45 dual-per	rsonality 10/100/1000 ports/ SFP Ports	Configuration Note:1, 2
HP MSM760 Premium N	Aobility Controller	J9420A
• 2 RJ-45 autosen	sing 10/100/1000 ports	See
		Configuration Note:2
HP MSM760 Access Con	ntroller	J9421A
 2 RJ-45 autosens 	sing 10/100/1000 ports	See
		Configuration Note:2
HP MSM765 zl Premiun	n Mobility Controller	J9370A
		See
		Configuration
HP MSM775 zl Premium	n Controller Module	Note:2 J9840A
		JJ0+0A
Configuration Rules:		
Note 1	The following Transceivers install into this Controller:	
	J9054C - HP X111 100M SFP LC FX Transceiver	
	J9099B - HP X112 100M SFP LC BX-D Transceiver	

J9100B - HP X112 100M SFP LC BX-U Transceiver J4860C - HP X121 1G SFP LC LH Transceiver

Configuration

Remarks:	The TAA skus in the MSM 700 Controller are WW available.
Note 2	Localization required. (See Localization Menu)
	J9143B - HP X122 1G SFP LC BX-U Transceiver
	J9142B - HP X122 1G SFP LC BX-D Transceiver
	J4859C - HP X121 1G SFP LC LX Transceiver
	J4858C - HP X121 1G SFP LC SX Transceiver

Internal Power Supplies

• None

Transceivers

SFP Transceivers	HP X111 100M SFP LC FX Transceiver HP X112 100M SFP LC BX-D Transceiver	J9054C J9099B
	HP X112 100M SFP LC BX-U Transceiver	J9100B
	HP X121 1G SFP LC LH Transceiver	J4860C
	HP X121 1G SFP LC LX Transceiver	J4859C
	HP X121 1G SFP LC SX Transceiver	J4858C
	HP X122 1G SFP LC BX-D Transceiver	J9142B
	HP X122 1G SFP LC BX-U Transceiver	J9143B

Access Point Options

External Power Supplies HP 1-port Power Injector		J9407B
Licenses	HP MSM720/760/765 Additional 10 Access Point License	J9697A See Configuration Note:1
	HP MSM720/760/765/800 Add 10 AP E-LTU	J9697AAE See Configuration Note:1
	HP MSM720 Premium Mobility License	J9698A See Configuration Note:2
	MSM720 Premium E-LTU	J9698AAE See Configuration Note:2



HP MSM Controller Series

Configuration

HP MSM760	/765 Additional 40 AP License	J9371A See Configuration Note:3
HP MSM760	/765/800 Add 40 AP E-LTU	J9371AAE See Configuration Note:3
HP MSM710	Mobility Svcs Upgrade Lic	J9331A See Configuration Note:4
HP MSM760	Premium Mobility License	J9491A See Configuration Note:5
HP MSM760	Premium E-LTU	J9491AAE See Configuration Note:5
Configuratio	n Rules	
Note 1	This license is supported the following Controllers: J9694A - HP MSM720 Premium Mobility Controller(WW) J9420A - HP MSM760 Premium Mobility Controller J9370A - HP MSM765 zl Premium Mobility Controller J9840A - HP MSM775- zl Premium Controller Module	

	Configuration Rules		
Note 1 This license is suppor J9694A - HP MSM720 J9420A - HP MSM760 J9370A - HP MSM765 J9840A - HP MSM775 J9693A - HP MSM720 J9693A - HP MSM720 J9696A - HP MSM720 J9696A - HP MSM720		This license is supported the following Controllers: J9694A - HP MSM720 Premium Mobility Controller(WW) J9420A - HP MSM760 Premium Mobility Controller J9370A - HP MSM765 zl Premium Mobility Controller J9840A - HP MSM775- zl Premium Controller Module J9693A - HP MSM720 Access Controller (WW) J9696A - HP MSM720 TAA Premium Mobility Controller J9695A - HP MSM720 TAA Access Controller	
	Note 2	This license is supported the following Controllers: J9693A - HP MSM720 Access Controller (WW) J9695A - HP MSM720 TAA Access Controller	
	Note 3	This license is supported the following Controllers: J9420A - HP MSM760 Premium Mobility Controller J9370A - HP MSM765 zl Premium Mobility Controller J9840A - HP MSM775- zl Premium Controller Module J9421A - HP MSM760 Access Controller	



Configuration			
	Note 4	If this license is select then one of the following Controllers is required: J9328A - HP MSM710 Access Controller	
	Note 5	This license is supported the following Controllers: J9421A - HP MSM760 Access Controller	
Mounting Kit	HP MSM710	Controller Rack Mounting Kit	J9404A See Configuration Note:1
	Configuratio	n Rules	
	Note 1	If this Mounting Kit is select then one of the following Access Points is required: J9325A - HP MSM710 Mobility Controller J9328A - HP MSM710 Access Controller	

Technical Specifications

		244)	
	emium Mobility Controller (WW) (J9694A) NA Premium Mobility Controller (J9696A)		
Ports	4 RJ-45 autosensing 10/100/1000 ports (IEEE 802.3 Type 10BASE-T, IEEE 802.3u Type 100BASE-TX, IEEE 802.3ab Type 1000BASE-T); Duplex: 10BASE-T/100BASE-TX: half or full; 1000BASE-T: full only		
	2 RJ-45 dual-personality 1 IEEE 802.3ab Type 1000B/	10/100/1000 ports (IEEE 802.3 Type 10BASE-T, IEEE 802.3u Type 100BASE-TX, ASE-T)	
	1 RJ-45 serial console por	t	
Physical characteristics	Dimensions	6.28(w) x 10(d) x 1.75(h) in (15.95 x 25.4 x 4.45 cm)	
	Weight	3.62 lb (1.64 kg)	
Mounting		tions of the 2520-8 PoE switch, including EIA-standard 19 in. telco rack or nounting kit included); horizontal surface or wall mounting	
Performance	100 Mb Latency	< 20.4 µs (LIFO 64-byte packets)	
	1000 Mb Latency	< 6.3 µs (LIFO 64-byte packets)	
	Throughput	up to 8.9 million pps	
Environment	Operating temperature	41°F to 113°F (5°C to 45°C)	
	Operating relative humidity	15% to 95% @ 104°F (40°C)	
	Nonoperating/Storage temperature	-40°F to 158°F (-40°C to 70°C)	
	Nonoperating/Storage relative humidity	15% to 95% @ 149°F (65°C)	
Electrical characteristics	Frequency	50/60 Hz	
	Maximum heat dissipation	70 BTU/hr (73.85 kJ/hr)	
	Voltage	100-240 VAC	
	Current	.2/.1 A	
	Maximum power rating	20 W	
Safety	UL 60950-1; IEC 60950-1;	EN 60950-1; CAN/CSA-C22.2 No. 60950-1	
Emissions	FCC part 15 Class A; EN 55	022 Class A; CISPR 22 Class A; ICES-003	
Features	Supported		
	 IEEE 802.11 n/a/b/g access points and/or access devices 10 to 40 access points and/or access devices (in increments of 10) IEEE 802.3ad Link Aggregation Control Protocol (LACP) 250 simultaneous guest access users 		
	Included services		
	 Plug-and-play AP management and WLAN management Guest access Captive portal PCI DSS compliance for wireless PoS traffic Support for Real-Time Location Services (RTLS) Advanced fast roaming with VoWLAN support 		



HP MSM Controller Series

Technical Specification	ons	
	Virtual controller (4 VSC profiles rcement and network visibility Ip to two MSM720 controllers and 40 APs with resiliency)
Notes	Latency values refer to client traffic bridged locally at the AP. For U.S. government manufactured sales requirements, order the TAA MSM720 controller models. For all other AMS and WW orders, use WW models.	
Services	Refer to the HP website at: www.hp.com/networking/services for details on the service-level descriptions and product numbers. For details about services and response times in your area, please contact your local HP sales office.	
HP MSM720 Access Contro HP MSM720 TAA Access Co		
Ports		00/1000 ports (IEEE 802.3 Type 10BASE-T, IEEE 802.3u Type 100BASE-TX, IEEE T); Duplex: 10BASE-T/100BASE-TX: half or full; 1000BASE-T: full only
	IEEE 802.3ab Type 1000B	
	1 RJ-45 serial console por	
Physical characteristics	Dimensions	6.28(w) x 10(d) x 1.75(h) in (15.95 x 25.4 x 4.45 cm)
	Weight	3.62 lb (1.64 kg)
Mounting	•••••••••••••••••••••••••••••••••••••••	ptions of the 2520-8 PoE switch, including EIA-standard 19 in. telco rack or nounting kit included); horizontal surface or wall mounting
Performance	100 Mb Latency	< 20.4 µs (LIFO 64-byte packets)
	1000 Mb Latency	< 6.3 µs (LIFO 64-byte packets)
	Throughput	up to 8.9 million pps
Environment	Operating temperature	41°F to 113°F (5°C to 45°C)
	Operating relative humidity	15% to 95% @ 104°F (40°C)
	Nonoperating/Storage temperature	-40°F to 158°F (-40°C to 70°C)
	Nonoperating/Storage relative humidity	15% to 95% @ 149°F (65°C)
Electrical characteristics	Frequency	50/60 Hz
	Maximum heat dissipation	70 BTU/hr (73.85 kJ/hr)
	Voltage	100-240 VAC
	Current	.2/.1 A
	Maximum power rating	20 W
Safety	UL 60950-1; IEC 60950-1;	EN 60950-1; CAN/CSA-C22.2 No. 60950-1
Emissions	FCC part 15 Class A; EN 55022 Class A; CISPR 22 Class A; ICES-003	
Features	Supported	
		a access points and/or access devises

• IEEE 802.11 n/a/b/g access points and/or access devices



Technical Specifications

Notes

 10 to 40 access points and/or access devices (in increments of 10) IEEE 802.3ad Link Aggregation Control Protocol (LACP) 250 simultaneous guest access users 		
Included services		
 Plug-and-play AP management and WLAN management 		

- Guest access
 - Captive portal
 - PCI DSS compliance for wireless PoS traffic
 - Support for Real-Time Location Services (RTLS)
 - Standard Layer 2 roaming with VoWLAN support
 - Support for up to 16 VSC profiles
- Unified policy enforcement and network visibility

Latency values refer to client traffic bridged locally at the AP. For U.S. government manufactured sales requirements, order the TAA MSM720 controller models. For all other AMS and WW orders, use WW models.

ServicesRefer to the HP website at: www.hp.com/networking/services for details on the service-level
descriptions and product numbers. For details about services and response times in your area, please
contact your local HP sales office.

HP MSM760 Premium Mobility Controller (J9420A)

	•	
Ports	2 RJ-45 autosensing 10/100/1000 ports (IEEE 802.3 Type 10BASE-T, IEEE 802.3u Type 100BASE-TX, IEEE 802.3ab Type 1000BASE-T); Duplex: 10BASE-T/100BASE-TX: half or full; 1000BASE-T: full only	
	1 RJ-45 serial console port	
Physical characteristics	Dimensions	17.32(w) x 15.38(d) x 1.75(h) in (43.99 x 39.07 x 4.45 cm) (1U height)
	Weight	13.45 lb (6.1 kg)
Mounting	Mounts in an EIA-standard mounting only	19 in. telco rack or equipment cabinet (hardware included); horizontal surface
Environment	Operating temperature	41°F to 104°F (5°C to 40°C)
	Operating relative humidity	15% to 80%, noncondensing
	Nonoperating/Storage temperature	-40°F to 149°F (-40°C to 65°C)
	Nonoperating/Storage relative humidity	15% to 80%, noncondensing
Electrical characteristics	Frequency	50/60 Hz
	Maximum heat dissipation	434 BTU/hr (457.87 kJ/hr)
	Voltage	100-240 VAC
	Current	2/1 A
	Maximum power rating	127 W
Safety	UL 60950-1; CAN/CSA 22.2	No. 60950-1; IEC 60950-1; EN 60950-1
Emissions	FCC part 15 Class A; EN 550	22 Class A; CISPR 22 Class A; ICES-003



Technical Specifications

Features

Supported

- IEEE 802.11 n/a/b/g access points and/or access devices
- 40 to 200 access points and/or access devices (in increments of 10 or 40)
- MSM firmware releases prior to MSM v5.7: 1,000 simultaneous guest access users upgradable in increments of 250 per 40-AP license pack, up to a maximum of 2,000 guest access users Unlimited simultaneous users
- MSM v5.7 and later: 2,000 simultaneous guest access users with base product

Included services

- Plug-and-play AP management and WLAN management
- Guest access
- Captive portal
- PCI DSS compliance for wireless PoS traffic
- Support for Real-Time Location Services (RTLS)
- Advanced fast roaming with VoWLAN support
- Mobility Traffic Manager (MTM)
- Support for up to 64 VSC profiles
- Unified policy enforcement and network visibility
- Virtual controller (up to five MSM765 zl controllers and 800 APs with resiliency)

Services3-year, parts only, global next-day advance exchange (UQ652E)
3-year, 4-hour onsite, 13x5 coverage for hardware (UQ653E)
3-year, 4-hour onsite, 24x7 coverage for hardware (UQ654E)
3-year, 4-hour onsite, 24x7 coverage for hardware, 24x7 SW phone support and SW updates (UQ656E)
3-Year, 9x5 SW phone support, software updates (UQ615E)
3-year, 24x7 SW phone support, software updates (UQ616E)
1-year, post-warranty, parts only, global next-day advance exchange (UQ657PE)
1-year, post-warranty, 4-hour onsite, 13x5 coverage for hardware (UQ658PE)
1-year, post-warranty, 4-hour onsite, 24x7 coverage for hardware (UQ659PE)
1-year, post-warranty, 4-hour onsite, 24x7 coverage for hardware (UQ659PE)
1-year, post-warranty, 4-hour onsite, 24x7 coverage for hardware, 24x7 software phone support
(UQ661PE)
Refer to the HP website at: www.hp.com/networking/services for details on the service-level
descriptions and product numbers. For details about services and response times in your area, please
contact your local HP sales office.

HP MSM760 Access Controller (J9421A)

Ports	2 RJ-45 autosensing 10/100/1000 ports (IEEE 802.3 Type 10BASE-T, IEEE 802.3u Type 100BASE-TX, IEEE 802.3ab Type 1000BASE-T); Duplex: 10BASE-T/100BASE-TX: half or full; 1000BASE-T: full only		
	1 RJ-45 serial console port		
Physical characteristics	Dimensions17.32(w) x 15.38(d) x 1.75(h) in (43.99 x 39.07 x 4.45 cm) (10 height)Weight13.45 lb (6.1 kg)		
Mounting	Mounts in an EIA-standard 19 in. telco rack or equipment cabinet (hardware included); horizontal surface mounting only		



HP MSM Controller Series

Technical Specifications

Environment	Operating temperature	41°F to 104°F (5°C to 40°C)
	Operating relative humidity	15% to 80%, noncondensing
	Nonoperating/Storage temperature	-40°F to 149°F (-40°C to 65°C)
	Nonoperating/Storage relative humidity	15% to 80%, noncondensing
Electrical characteristics	Frequency	50/60 Hz
	Maximum heat dissipation	434 BTU/hr (457.87 kJ/hr)
	Voltage	100-240 VAC
	Current	2/1 A
	Maximum power rating	127 W
Safety	UL 60950-1; CAN/CSA 22.2 I	No. 60950-1; IEC 60950-1; EN 60950-1
Emissions	FCC part 15 Class A; EN 5502	22 Class A; CISPR 22 Class A; ICES-003
Features	Supported	
	 40 to 200 access poir MSM firmware releas increments of 250 pe MSM v5.7 and later: 2 Included services Plug-and-play AP ma Guest access Captive portal 	access points and/or access devices nts and/or access devices (in increments of 10 or 40) es prior to MSM v5.7: 1,000 simultaneous guest access users upgradable in er 40-AP license pack, up to a maximum of 2,000 guest access users 2,000 simultaneous guest access users with base product anagement and WLAN management
	 Standard Layer 2 roa Support for up to 16 	e Location Services (RTLS) ming with VoWLAN support
Services	3-year, parts only, global ne 3-year, 4-hour onsite, 13x5 3-year, 4-hour onsite, 24x7 3-year, 4-hour onsite, 24x7 3-Year, 9x5 SW phone supp 3-year, 24x7 SW phone supp 1-year, post-warranty, part 1-year, post-warranty, 4-hour 1-year, post-warranty, 4-hour	ext-day advance exchange (UQ652E) coverage for hardware (UQ653E) coverage for hardware (UQ654E) coverage for hardware, 24x7 SW phone support and SW updates (UQ655E) ort, software updates (UQ613E) port, software updates (UQ614E) s only, global next-day advance exchange (UQ657PE) our onsite, 13x5 coverage for hardware (UQ658PE) our onsite, 24x7 coverage for hardware (UQ659PE) our onsite, 24x7 coverage for hardware, 24x7 software phone support
		www.hp.com/networking/services for details on the service-level mbers. For details about services and response times in your area, please



Technical Specifications

contact your local HP sales office.

Physical characteristics	Dimensions	8.13(w) x 10.3(d) x 1.75(h) in (20.65 x 26.16 x 4.45 cm)	
i nysicat characteristics	Weight	2.05 lb (0.93 kg)	
Mounting	Can be installed in any of the following chassis: HP 5406 zl (J8697A), 5412 zl (J8698A), and 8212 zl (J8715A)		
Environment	Operating temperature	32°F to 113°F (0°C to 45°C)	
	Operating relative humidity	15% to 95% @ 131°F (55°C), noncondensing	
	Nonoperating/Storage temperature	-40°F to 158°F (-40°C to 70°C)	
	Nonoperating/Storage relative humidity	15% to 95%, noncondensing	
Electrical characteristics	Frequency	50/60 Hz	
	Maximum heat dissipation	272 BTU/hr (287 kJ/hr)	
	Voltage	100-240 VAC	
	Current	1.0/0.4 A	
	Maximum power rating	80 W	
Safety	UL 60950-1; CAN/CSA 22.2	2 No. 60950-1; IEC 60950-1; EN 60950-1	
Emissions	FCC part 15 Class A; EN 55022 Class A; CISPR 22 Class A; ICES-003		
Features	Supported		
	 IEEE 802.11 n/a/b/g access points and/or access devices 40 to 200 (in increments of 40) access points and/or access devices Unlimited simultaneous users 1000 simultaneous guest access users upgradable in increments of 250 per 40 license pack, up to a maximum of 2000 supported users 		
	Included services		
	 Guest access Captive portal PCI DSS compliance Support for Real-Tin Advanced fast roam Mobility Traffic Man Support for up to 64 Unified policy enforting 		
Notes		65 zl controllers can be installed in the same chassis, and a maximum of three supported in the 5406 zl switch.	
Services	3-year, 4-hour onsite, 13x	5 coverage for hardware (UQ601E)	



Technical Specifications

3-year, 4-hour onsite, 24x7 coverage for hardware (UQ602E) 3-year, 4-hour onsite, 24x7 coverage for hardware, 24x7 SW phone support and SW updates (UQ604E) 3-Year, 9x5 SW phone support, software updates (UQ617E) 3-year, 24x7 SW phone support, software updates (UQ618E) 1-year, post-warranty, 4-hour onsite, 13x5 coverage for hardware (HS511E) 1-year, post-warranty, 4-hour onsite, 24x7 coverage for hardware (HS512E) 1-year, post-warranty, 4-hour onsite, 24x7 coverage for hardware, 24x7 software phone support (HS513E) 4-year, 4-hour onsite, 13x5 coverage for hardware (UQ605E) 4-year, 4-hour onsite, 24x7 coverage for hardware (UQ606E) 4-year, 4-hour onsite, 24x7 coverage for hardware, 24x7 software phone (UQ608E) 4-year, 24x7 SW phone support, software updates (UQ607E) 5-year, 4-hour onsite, 13x5 coverage for hardware (UQ609E) 5-year, 4-hour onsite, 24x7 coverage for hardware (UQ610E) 5-year, 4-hour onsite, 24x7 coverage for hardware, 24x7 software phone (UQ612E) 5-year, 24x7 SW phone support, software updates (UQ611E) 1-year, 6 hour Call-To-Repair Onsite for hardware (HS515E) 1-year, 24x7 software phone support, software updates (HS514E) 1-year, 24x7 software phone support, software updates + Next Business Day Hardware Exchange (HV086E) 1-year, 24x7 software phone support, software updates + 4 hour hardware exchange (HV087E) 3-year, 24x7 software phone support, software updates + Next Business Day Hardware Exchange (HV088E) 3-year, 24x7 software phone support, software updates + 4 hour Hardware Exchange (HV089E) 4-year, 24x7 software phone support, softwareupdates + Next Business Day Hardware Exchange (HV090E) 4-year, 24x7 software phone support, software updates + 4 hour Hardware Exchange (HV091E) 5-year, 24x7 software phone support, software updates + Next Business Day Hardware Exchange (HV092E) 5-year, 24x7 software phone support, software updates + 4 hour Hardware Exchange (HV093E)

Refer to the HP website at: www.hp.com/networking/services for details on the service-level descriptions and product numbers. For details about services and response times in your area, please contact your local HP sales office.



HP MSM720 Premium	HP X121 1G SFP LC SX Transceiver	J4858C
Mobility Controller	HP X121 1G SFP LC LX Transceiver	J4859C
(WW) (J9694A)	HP X121 1G SFP LC LH Transceiver	J4860C
	HP X111 100M SFP LC FX Transceiver	J9054C
	HP X112 100M SFP LC BX-D Transceiver	J9099B
	HP X112 100M SFP LC BX-U Transceiver	J9100B
	HP X122 1G SFP LC BX-D Transceiver	J9142B
	HP X122 1G SFP LC BX-U Transceiver	J9143B
	HP MSM720/760/765 Additional 10 Access Point License	J9697A
	HP MSM720/760/765 additional 10 Access Point E-LTU	J9697AE
		33037 AAL
HP MSM720 Access	HP X121 1G SFP LC SX Transceiver	J4858C
Controller (WW)	HP X121 1G SFP LC LX Transceiver	J4859C
(J9693A)	HP X121 1G SFP LC LH Transceiver	J4860C
	HP X111 100M SFP LC FX Transceiver	J9054C
	HP X112 100M SFP LC BX-D Transceiver	J9099B
	HP X112 100M SFP LC BX-U Transceiver	J9100B
	HP X122 1G SFP LC BX-D Transceiver	J9142B
	HP X122 1G SFP LC BX-U Transceiver	J9143B
	HP MSM720/760/765 Additional 10 Access Point License	J9697A
	HP MSM720 Premium Mobility License	J9698A
	HP MSM720/760/765 additional 10 Access Point E-LTU	J9697AAE
	HP MSM720 Premium E-LTU	J9698AAE
HP MSM720 TAA Access	HP X121 1G SFP LC SX Transceiver	J4858C
Controller	HP X121 1G SFP LC LX Transceiver	J4859C
(J9695A)	HP X121 1G SFP LC LH Transceiver	J4860C
	HP X121 1G SFP RJ45 T Transceiver	J8177C
	HP X111 100M SFP LC FX Transceiver	J9054C
	HP X112 100M SFP LC BX-D Transceiver	J9099B
	HP X112 100M SFP LC BX-U Transceiver	J9100B
	HP X122 1G SFP LC BX-D Transceiver	J9142B
	HP X122 1G SFP LC BX-U Transceiver	J9143B
	HP MSM720/760/765 Additional 10 Access Point License	J9697A
	HP MSM720 Premium Mobility License	J9698A
	HP MSM720/760/765 additional 10 Access Point E-LTU	J9697AAE
	HP MSM720 Premium E-LTU	J9698AAE
		····
	HP X121 1G SFP LC SX Transceiver	J4858C
Mobility	HP X121 1G SFP LC LX Transceiver	J4859C
Controller (J9696A)	HP X121 1G SFP LC LH Transceiver	J4860C
	HP X121 1G SFP RJ45 T Transceiver	J8177C
	HP X111 100M SFP LC FX Transceiver	J9054C



Accessories

	HP X112 100M SFP LC BX-D Transceiver	J9099B
	HP X112 100M SFP LC BX-U Transceiver	J9100B
	HP X122 1G SFP LC BX-D Transceiver	J9142B
	HP X122 1G SFP LC BX-U Transceiver	J9143B
	HP MSM720/760/765 Additional 10 Access Point License	J9697A
	HP MSM720/760/765 additional 10 Access Point E-LTU	J9697AAE
	The Misin 20/100/105 additional TO Access Found E-LTO	JSUSTAL
HP MSM760 Premium	HP MSM760/765 Additional 40 Access Point License	J9371A
Mobility Controller	HP MSM720/760/765 Additional 10 Access Point License	J9697A
(J9420A)	HP MSM720/760/765 additional 10 Access Point E-LTU	J9697AAE
	NEW HP MSM760/765 additional 40 Access Point E-LTU	J9371AAE
		3337 TAL
HP MSM760 Access	HP MSM720/760/765 Additional 10 Access Point License	J9697A
Controller (J9421A)	HP MSM760/765 Additional 40 Access Point License	J9371A
	HP MSM760 Premium Mobility License	J9491A
	HP MSM720/760/765 additional 10 Access Point E-LTU	J9697AAE
	NEW HP MSM760/765 additional 40 Access Point E-LTU	J9371AAE
	HP MSM760 Premium E-LTU	J9491AAE
HP MSM765 zl Premium	HP MSM760/765 Additional 40 Access Point License	J9371A
Mobility Controller	HP MSM720/760/765 Additional 10 Access Point License	J9697A
(J9370A)		J9697A
(<i>3331</i> UR)	HP MSM720/760/765 additional 10 Access Point E-LTU	
	NEW HP MSM760/765 additional 40 Access Point E-LTU	J9371AAE



HP MSM Controller Series

Accessory Product Details

HP X121 1G SFP LC SX Transceiver (J4858C)	Ports Physical characteristics	1 LC 1000BASE-SX port; Duplex: full only Dimensions: 2.24(d) x 0.54(w) x 0.48(h) in. (5.69 x 1.37 x 1.22 cm)			
A small form-factor		Weight: 0.04 lb. (0.02 kg) Transceiver form factor: SFP			
pluggable (SFP) Gigabit SX	Environment	Operating temperature: 32°F to 158°F (0°C to 70°C)			
transceiver that provides a		Operating relative humidity: 5% to 85%, noncondensing			
full-duplex Gigabit solution up to 550 m on multimode		Nonoperating/Storage temperature: -40°F to 203°F (-40°C to 85°C)			
fiber.		Altitude: up to 10,000 ft. (3 km)			
	Electrical characteristics				
		Power consumption maximum: 0.7 W			
	Cabling	Туре:			
		 62.5/125 μm or 50/125 μm (core/cladding) diameter, graded-index, low metal content, multimode fiber optic, complying with ITU-T G.651 and ISO/IEC 793-2 Type A1b or A1a, respectively; 			
		Maximum distance:			
		 2-220 m (62.5 μm core diameter, 160 MHz*km bandwidth 2-275 m (62.5 μm core diameter, 200 MHz*km bandwidth 2-500 m (50 μm core diameter, 400 MHz*km bandwidth) 2-550 m (50 μm core diameter, 500 MHz*km bandwidth) 			
		Cable length: 2-550m			
	Services	Fiber type: Multi Mode Refer to the HP website at www.hp.com/networking/services for details on the service-level descriptions and product numbers. For details about services and response times in your area, please contact your local HP sales office.			
HP X121 1G SFP LC LX	Ports	1 LC 1000BASE-LX port (IEEE 802.3z Type 1000BASE-LX); Duplex: full only			
Transceiver (J4859C)	Physical characteristics	Dimensions: 2.24(d) x 0.54(w) x 0.486(h) in. (5.69 x 1.37 x 1.23 cm) Weight:0.04 lb. (0.02 kg)			
HP X121 1G SFP LC LX	Environment	Operating temperature: 32°F to 158°F (0°C to 70°C)			
Transceiver: An SFP format		Operating relative humidity: 0% to 85%, noncondensing			
gigabit transceiver with LC connectors using LX		Nonoperating/Storage temperature: -40°F to 212°F (-40°C to 100°C)			
technology.		Altitude: up to 10,000 ft. (3 km)			
	Cabling	Туре:			
		 Either single mode or multimode; 62.5/125 µm or 50/125 µm (core/cladding) diameter, graded-index, low metal content, multimode fiber optic, complying with ITU-T G.651 and ISO/IEC 793-2 Type A1b or A1a, respectively; Low metal content, single-mode fiber-optic, complying with ITU-T G.652 and ISO/IEC 793-2 Type B1; 			
		Maximum distance:			
		 2-550 m (multimode 62.5 μm core diameter, 500 MHz*km bandwidth) 2-550 m (multimode 50 μm core diameter, 400 MHz*km bandwidth) 2-550 m (multimode 50 μm core diameter, 500 MHz*km bandwidth) 			



Accessory Product De	etails			
		• 2-10,000 m (single-mode fiber)		
	Notes	A mode conditioning patch cord may be needed in some multimode fiber installations. Wavelength: 1310nm		
		Power Consumption: < 500mW Typical		
	Services	Refer to the HP website at www.hp.com/networking/services for details on the service-level descriptions and product numbers. For details about services and response times in your area, please contact your local HP sales office.		
HP X121 1G SFP LC LH Transceiver (J4860C)	Ports	1 LC 1000BASE-LH port (no IEEE standard exists for 1550 nm optics); Duplex: full only		
A small form-factor	Physical characteristics	Dimensions: 2.17(d) x 0.60(w) x 0.46(h) in. (5.5 x 1.53 x 1.18 cm) Weight: 0.04 lb. (0.02 kg)		
pluggable (SFP) Gigabit LH	Environment	Operating temperature: -40°F to 185°F (-40°C to 85°C)		
transceiver that provides a full-duplex Gigabit solution up to 70 km on single-		Operating relative humidity: 0% to 95% @ 77°F (25°C), noncondensing Nonoperating/Storage temperature: -40°F to 185°F (-40°C to 85°C) Altitude: up to 10,000 ft. (3 km)		
mode fiber.	Cabling	Cable type:		
		 Low metal content, single-mode fiber-optic, complying with ITU-T G.652 and ISO/IEC 793-2 Type B1; 		
		Maximum distance:		
		• 10-70,000 m (single-mode fiber)		
	Notes	Power consumption is 0.8 watts typical with 1 watt maximum at 100% utilization.		
		For distances less than 20 km, a 10 dB attenuator must be used.		
		For distances between 20 km and 40 km, a 5 dB attenuator must be used. Attenuators can be purchased from most cable vendors.		
	Services	Refer to the HP website at www.hp.com/networking/services for details on the service-level descriptions and product numbers. For details about services and response times in your area, please contact your local HP sales office.		

Accessory Product De	etails		
HP X111 100M SFP LC FX Transceiver (J9054C)	Ports	1 LC 100BASE-FX port (IEEE 802.3u Type 100BASE-FX); Duplex: half or full	
	Physical characteristics	Dimensions	2.7(d) x 0.54(w) x 0.48(h) in. (6.86 x 1.38 x 1.22 cm)
		Weight	0.06 lb. (0.03 kg)
	Environment	Operating temperature	32°F to 158°F (0°C to 70°C)
		Operating relative humidity	5% to 95%
		Nonoperating/Storage temperature	-40°F to 185°F (-40°C to 85°C)
		Nonoperating/Storage relative humidity	5% to 85%
		Altitude	up to 10,000 ft. (3 km)
	Cabling		
	Notes	product, see the documen	
	Services	the service-level description	: www.hp.com/networking/services for details on ons and product numbers. For details about services ir area, please contact your local HP sales office.

HP X112 100M SFP LC BX-D Ports Transceiver (J9099B)

1 LC 100BASE-BX10 port (IEEE 802.3ah Type 100BASE-BX10-D); Duplex: full

Transceiver (J9099B)		only		
A small form-factor	Physical characteristics	Dimensions	2.7(d) x 0.55(w) x 0.48(h) in. (6.86 x 1.39 x 1.22 cm)	2
pluggable (SFP) 100- Megabit BX (bi-directional)	– • •	Weight	0.04 lb. (0.03 kg)	
"downstream" transceiver		Operating temperature	32ºF to 158ºF (0ºC to 70ºC)	
that provides 100 Mbps full-duplex connectivity up		Operating relative humidity	0% to 95%, noncondensing	
to 10 km on one strand of singlemode fiber. The J9099B connects to the		Nonoperating/Storage temperature	-40ºF to 185ºF (-40ºC to 85ºC)	
J9100B "upstream"	Cabling	Туре:		:1.22
transceiver, or to any IEEE- standard 100BASE-BX10-U		Single-mode fiber optic, co	omplying with ITU-T G.652;	
(upstream) device.		Maximum distance:		
		• 0.5-10,000 m (singl	le-mode fiber)	
	Notes	Transmit wavelength: 155	0 nm. Receive wavelength: 1310 nm.	
that provides 100 Mbps full-duplex connectivity up to 10 km on one strand of singlemode fiber. The J9099B connects to the J9100B "upstream" transceiver, or to any IEEE-	Environment Cabling	Operating temperature Operating relative humidity Nonoperating/Storage temperature Type: Single-mode fiber optic, co Maximum distance: • 0.5-10,000 m (single	32°F to 158°F (0°C to 70°C) 0% to 95%, noncondensing -40°F to 185°F (-40°C to 85°C) omplying with ITU-T G.652;	



Accessory Product Details

	Power consumption is 1.1 watt maximum. For supported platforms and minimum software requirements to support this product, see the document titled "Support for the HP BX Transceivers" on the "HP Mini-GBICs and SFPs" Manuals Web page. The J9099B connects to the J9100B "upstream" transceiver, or to any IEEE- standard 100BASE-BX10-U ("upstream") device. (A 100-BX-D transceiver can only connect to a 100-BX-U product. You cannot connect two 100-BX-D transceivers together.)
Services	Refer to the HP website at www.hp.com/networking/services for details on the service-level descriptions and product numbers. For details about services and response times in your area, please contact your local HP sales office.

HP X112 100M SFP LC BX-U Ports Transceiver (J9100B)		1 LC 100BASE-BX10 port (IEEE 802.3ah Type 100BASE-BX10-U); Duplex: full only	
A small form-factor	Physical characteristics	Dimensions	2.7(d) x 0.55(w) x 0.48(h) in. (6.86 x 1.39 x 1.22 cm)
pluggable (SFP) 100- Megabit BX (bi-directional)		Weight	0.07 lb. (.03 kg)
"upstream" transceiver	Environment	Operating temperature	32ºF to 158ºF (0ºC to 70ºC)
that provides 100 Mbps full-duplex connectivity up		Operating relative humidity	0% to 95%, noncondensing
to 10 km on one strand of singlemode fiber. The J9100B connects to the		Nonoperating/Storage temperature	-40ºF to 185ºF (-40ºC to 85ºC)
J9099B "downstream"	Cabling	Туре:	
transceiver, or to any IEEE- standard 100BASE-BX10-D ("downstream") device.		Single-mode fiber optic, co	omplying with ITU-T G.652;
		Maximum distance:	
		• 0.5-10,000 m (singl	le-mode fiber)
	Notes	 For supported platforms and minimum software requirements to support this product, see the document titled "Support for the HP BX Transceivers" on the "HP Mini-GBICs and SFPs" Manuals Web page. The J9100B connects to the J9099B "downstream" transceiver, or to any IEEE-standard 100BASE-BX10- D ("downstream") device. (A 100-BX-U transceiver can only connect to a 100-BX-D product. You cannot connect two 100-BX-U transceivers together.) Transmit wavelength: 1310 nm. Receive wavelength: 1550 nm. Power consumption is 1.1 watts maximum. 	
	Services	the service-level description	www.hp.com/networking/services for details on ons and product numbers. For details about services ir area, please contact your local HP sales office.



Accessory Product Details

HP X122 1G SFP LC BX-D Transceiver (J9142B)	Ports	1 LC 1000BASE-BX10 port (IEEE 802.3ah Type 1000BASE-BX10-D); Duplex: full only	
A small form-factor	Physical characteristics	Dimensions	2.19(d) x 0.54(w) x 0.46(h) in. (5.57 x 1.37 x 1.18 cm)
pluggable (SFP) Gigabit-BX (bi-directional)		Weight	0.04 lb. (0.02 kg)
"downstream" transceiver	Environment	Operating temperature	32ºF to 158ºF (0ºC to 70ºC)
that provides a full-duplex Gigabit solution up to 10		Operating relative humidity	0% to 95%, non-condensing
km on one strand of single-mode fiber. The J9142B connects to the		Non-operating/ Storage temperature	–40ºF to 185ºF –40ºC to 85ºC)
J9143B "upstream" transceiver, or to any IEEE- standard 1000BASE-BX10- U ("upstream") device.		Type: Single-mode fiber optic, complying with ITU-T G.652;	
		Maximum distance:	
		• 0.5-10,000 m (singl	le-mode fiber)
	Notes	Transmit wavelength: 149 Power consumption is 1 w For supported platforms a product, see the documen "HP Mini-GBICs and SFPs" The J9142B connects to th standard 1000BASE-BX10	90 nm. Receive wavelength: 1310 nm. vatt maximum. and minimum software requirements to support this it titled "Support for the HP BX Transceivers" on the
	Services	Refer to the HP website at: www.hp.com/networking/services for details on the service-level descriptions and product numbers. For details about services and response times in your area, please contact your local HP sales office.	
			· ·

HP X122 1G SFP LC BX-U Transceiver (J9143B)	Ports	1 LC 1000BASE-BX10 port full only	(IEEE 802.3ah Type 1000BASE-BX10-U); Duplex:
A small form-factor pluggable (SFP) Gigabit-BX (bi-directional) "upstream" transceiver that provides a full-duplex Gigabit solution up to 10 km on one strand of single-mode fiber. The J9143B connects to the J9142B "downstream" transceiver, or to any IEEE- standard 1000BASE-BX10- D ("downstream") device.	Physical characteristics	Dimensions	2.19(d) x 0.54(w) x 0.46(h) in. (5.57 x 1.37 x 1.18 cm)
		Weight	0.04 lb. (0.02 kg)
		Operating temperature	32ºF to 158ºF (0ºC to 70ºC)
		Operating relative humidity	0% to 95%, non-condensing
		Non-operating/ Storage temperature	–40ºF to 185ºF –40ºC to 85ºC)
		Type: Single-mode fiber optic, co Maximum distance:	omplying with ITU-T G.652;
		• 0.5-10,000 m (singl	le-mode fiber)

Notes



Transmit wavelength: 1310 nm. Receive wavelength: 1490 nm.

Accessory Product D	etails		
		product, see the documen "HP Mini-GBICs and SFPs" The J9143B connects to th standard 1000BASE-BX10	he J9142B "downstream" transceiver, or to any IEEE- -D ("downstream") device. (A 1000-BX-U ect to a 1000-BX-D product. You cannot connect two ogether.)
	Services	the service-level description	: www.hp.com/networking/services for details on ons and product numbers. For details about services Ir area, please contact your local HP sales office.
HP 1-port Power Injector	Physical characteristics	Dimensions	5.71(d) x 2.36(w) x 1.22(h) in. (14.5 x 6 x 3.1 cm)
(J9407B)	-	Weight	1 lb. (0.45 kg)
	Environment	Operating temperature	32°F to 104°F (0°C to 40°C)
		Operating relative humidity	5% to 93%, noncondensing
		Nonoperating/Storage temperature	-4°F to 158°F (-20°C to 70°C)
		Nonoperating/Storage relative humidity	5% to 95%, noncondensing
		Altitude	up to 10,000 ft. (3 km)
	Electrical characteristics	Voltage	100-240 VAC
		Current	0.3/0.2 A
		Frequency	50/60 Hz
		Notes	IEEE 802.3af compliant
	Safety	UL 60950; EN 60950	
	Emissions	EN 55024; EN 55022 (CISPR 22) Class B with FTP Cabling; FCC Part 15, Class B with FTP cabling	
	Notes	The 1-port power converter has 1 AC power cord input, 1 RJ-45 10/100/1000 Mbps port for data coming from the network infrastructure, and 1 RJ-45 for data plus IEEE 802.3af-compliant PoE for Gigabit Ethernet to power the access point.	
	Services	the service-level descripti	:: www.hp.com/networking/services for details on ons and product numbers. For details about services Ir area, please contact your local HP sales office.



Accessory	/ Product Details	
ALLESSUIN	/ FIUUULL DELAILS	

HP X121 1G SFP RJ45 T Transceiver (J8177C)	Ports Rhusiaal share staristics	1 RJ-45 1000BASE-T port (IEEE 802.3ab Type 1000BASE-T); Duplex: full only Dimensions: 2.71(d) x 0.54(w) x 0.55(h) in. (6.88 x 1.37 x 1.4 cm)	
	Physical characteristics	Weight: 0.06 lb. (0.03 kg)	
HP X121 1G SFP RJ45 T Transceiver: An SFP format gigabit transceiver with RJ45 connectors using 1000BaseT technology.	Environment t	Operating temperature: 32°F to 158°F (0°C to 70°C); with 100 LFM airflow over the SFP module) Operating relative humidity: 0% to 95% @ 75°F (25°C), noncondensing Nonoperating/Storage temperature: -40°F to 185°F (-40°C to 85°C) Nonoperating/Storage relative humidity: 0% to 95% @ 77°F (25°C), noncondensing Altitude: up to 10,000 ft. (3000 km)	
	Cabling	Cable type: 1000BASE-T: Category 5 (5E or better recommended), 100 Ù differential 4-pair unshielded twisted pair (UTP) or shielded twisted pair (STP) balanced, complying with IEEE 802.3ab 1000BASE-T; Maximum distance: • 100 m	
	Notes	Power consumption is nominally 1 watt. For supported platforms and minimum software requirements to support this product, see the document titled "Support for the J8177C 1000Base-T Mini- GBIC" on the "ProCurve Mini-GBICs and SFPs" Manuals Web page. The J8177C Gigabit copper mini-GBIC is not supported on dual-personality ports. The J8177C is capable of 100 Mb operation. This is supported on only the HP ProCurve Switch 8200zl, 5400zl, and 6200yl Series using software version K.12.21 or later. Use the "auto-100" port setting to enable 100 Mb operation. Important: The earlier J8177B does not support 100 Mb operation. When used in the ProCurve Switch gl 20-Port 10/100/1000 Module (J4908A), the J8177C mini-GBIC can be installed in either the upper or lower mini-GBIC port, but will block access to the other port.	
	Services	Refer to the HP website at www.hp.com/networking/services for details on the service-level descriptions and product numbers. For details about services and response times in your area, please contact your local HP sales office.	

To learn more, visit: www.hp.com/networking

© Copyright 2008-2011,2013 Hewlett-Packard Development Company, L.P. The information contained herein is subject to change without notice. The only warranties for HP products and services are set forth in the express warranty statements accompanying such products and services. Nothing herein should be construed as constituting an additional warranty. HP shall not be liable for technical or editorial errors or omissions contained herein.

Intel and Intel Core are trademarks of Intel Corporation in the U.S. and other countries. Microsoft is a U.S. registered trademark of Microsoft Corporation.

